

Cooling incubators







KB | KB ECO | KT series



Cooling incubators

Series KB	Page 6
Series KT	Page 12
Series KB ECO	Page 17

BINDER incubators are gentle on samples and provide high-quality performance. Every KB series cooling incubator thus makes safe, reproducible incubation possible, even at high ambient temperatures. Together with the efficient weekly program function, cooling incubators from BINDER are truly versatile in laboratory work with microorganisms. The KB ECO series combines exceptional performance with low energy consumption. Additionally, every BINDER incubator offers true added value with its exemplary environmental friendliness.

PRODUCT SELECTION COOLING INCUBATORS

Features	Series KB > Page 6	Series KT > Page 12	Series KB ECO > Page 17
Model			
Model 53	•	•	-
Model 115	•	•	_
Model 170	_	•	_
Model 240	•	-	•
Model 400	•	-	•
Model 720	•	-	•
Model 1020	-	-	•
General data			
Temperature range [°C]	-10100	4100	-
Temperature range (max. 28 °C under ambient temperature) [°C]	-	-	070
Temperature range (max. 26 °C under ambient temperature) [°C]	-	-	070

•Standard equipment

ADVANTAGES AT A GLANCE



SAFE

Series KB, KT


Convenient decontamination of the high-quality stainless steel interior with hot 100 $^{\circ}\mathrm{C}$ air.



RELIABLE

Series KB, KT, KB ECO

Reliable reproducibility, even when fully loaded, due to horizontal air flow from both sides.



SMART

Series KB ECO

Long incubations without drying out and condensation-free operation due to unique protection against drying out and condensation.



COST-EFFECTIVE

Series KT, KB ECO

Exemplary environmental performance thanks to maximum energy efficiency and avoidance of climate-damaging refrigerants.

Series KB | with powerful compressor cooling

The powerful virtuoso in cooling incubators for microorganisms: the KB masters temperature ranges from -10 °C to 100 °C. The new KB series consumes up to 30% less energy compared to its predecessor. With its extensive programming options and homogenous incubation conditions even when fully loaded, this cooling incubator covers a wide range of applications.



KB 53 model

BENEFITS

- Safe, reproducible incubation, even at high ambient temperatures
- Disinfection routine at +100 °C
- Up to 30% lower energy consumption compared to the previous model



MAIN FEATURES

- Temperature range: -10 °C to +100 °C
- APT.line[™] preheating chamber technology
- Up to 30% lower energy consumption compared to the previous model
- Cooling with compressor cooling unit
- Door heating system from 240 liters
- Adjustable fan speed
- Controller with time-segment and real-time programming
- Inner door made of tempered safety glass
- 2 stainless steel racks
- Units up to 115 liters are stackable

AVAILABLE SIZES

Model	Interior volume [L]	Online data sheets
KB 53	53	› go2binder.com/en-KB53
KB 115	115	> go2binder.com/en-KB115
KB 240	247	> go2binder.com/en-KB240
KB 400	400	> go2binder.com/en-KB400
KB 720	698	> go2binder.com/en-KB720

G

OPTIONAL EQUIPMENT

LED light bar sets	LED light bars in three different lengths (30, 50, 90 cm) can be easily and variably positi- oned in the BINDER unit, including various attachment options and control unit. Additio- nal light bars can be added as desired.	
Access port with silicone plug	For introducing external measuring instruments. Large selection of different diameters and positions (left, right, or top)	
Door lock	Lockable door handle prevents unauthorized access.	1
Services	You can access our installation, maintenance, calibration, validation, or warranty services by taking out a Maintenance Service Agreement or by simply getting in touch when you need us. More information is available in the accessories and services chapter.	
BINDER INDIVIDUAL	Using a BINDER series production product as a basis, we develop individual solutions as a single unit or in small batches. All products are tested, certified, and supplied with a full functional guarantee and warranty. More information is available in the accessories and services chapter.	-
► All extras online go2bind	ler.com/en-options	

TECHNICAL DATA

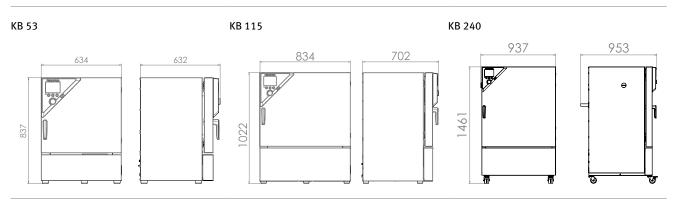
Description	KB 53	KB 115	KB 240	KB 400	KB 720
Measures					
Interior volume [L]	53	115	247	400	698
Net weight of the unit (empty) [kg]	78	106	171	221	309
Permitted load [kg]	40	50	100	120	150
Load per rack [kg]	15	20	30	30	45
Wall clearance back [mm]	100	100	100	100	100
Wall clearance sidewise [mm]	100	100	100	100	100
Internal Dimensions					
Innenraum Breite [mm]	400	600	650	650	970
Innenraum Höhe [mm]	400	480	785	1270	1250
Innenraum Tiefe [mm]	330	400	485	485	576
Housing dimensions not incl. fittings and connections					
Width net [mm]	635	835	925	925	1250
Height net [mm]	835	1025	1465	1950	1925
Depth net [mm]	580	650	800	805	885
Performance Data Temperature					
Temperature range [°C]	-10100	-10100	-10100	-10100	-10100
Temperature variation at 37 °C [± K]	0.2	0.2	0.2	0.2	0.2
Temperature fluctuation at 37 °C [± K]	0.1	0.1	0.1	0.1	0.1
Recovery time after 30 seconds door open at 37 °C [min]	2	2	2	4	3
Electrical data					
Nominal power (version 120 V) [kW]	0.6	0.7	1.2	1.4	-
Nominal power (version 230 V) [kW]	0.6	0.7	1.2	1.4	2.3
Nominal power (version 240 V) [kW]	-	-	-	-	2.3
Fixtures					
Number of shelves (std./max.)	2/4	2/5	2/9	2/15	2/15

ORDERING INFORMATION [Art. No.]

Further details: Go to www.binder-world.com > Search > Enter Article Number

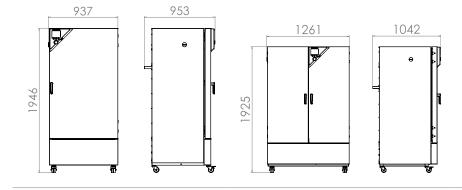
Voltage	Option model	KB 53	KB 115	KB 240	KB 400	KB 720
230 V 1~ 50 Hz	Standard	9020-0199	9020-0397	_	_	_
200230 V 1~ 50/60 Hz	Standard	-	-	9020-0202	-	9020-0204
200240 V 1~ 50/60 Hz	Standard	-	-	-	9020-0203	9020-0306
120 V 1~ 60 Hz	Standard	9020-0302	9020-0398	-	-	-
100120 V 1~ 60 Hz	Standard	-	-	9020-0304	9020-0305	-

DIMENSIONS incl. fittings and connections [mm]



KB 400

KB 720



ORDERING INFORMATION OPTIONS

Designation	Description	KB 53	KB 115	KB 240	КВ 400	КВ 720	Art. No.
	back						
	10 mm	•	•	-	-	-	8012-039
	30 mm	•	•	-	-	-	8012-129
	50 mm	•	•	-	-	-	8012-129
	left						
	10 mm	•	•	-	-	-	8012-039
	30 mm	•	•	-	-	-	8012-115
		-	-	•	•	•	8012-064
	50 mm	-	-	•	•	•	8012-06
	right						
Access port with	10 mm	•	•	-	-	-	8012-039
silicone plug	30 mm	•	•	-	-	_	8012-115
		-	-	•	•	•	8012-064
	50 mm	-	_	•	•	•	8012-065
	top						
	10 mm	•	•	-	-	-	8012-039
		•	•	-	-	-	8012-115
	30 mm	-	_	•	•	•	8012-064
		•	•	-	-	-	8012-116
	50 mm	-	_	•	•	•	8012-065
		•	•	-	-	-	8012-116
	100 mm	-	-	•	•	•	8012-06

Designation	Description	KB 53	KB 115	KB 240	KB 400	КВ 720	Art. No.
Alarm output,	for temperature (±2 °C), accessible via 6-pin DIN socket (max.	•	•	-	-	-	8012-108
zero-voltage	24 V - 2.5 A), with audible signal that can be switched off	-	-	•	•	•	8012-108
Calibration certificate, expanded	for temperature; for extending the measurement in center of chamber to include another test temperature	•	•	•	•	•	8012-112
Calibration certificate, temperature	for temperature, measurement in center of chamber at speci- fied temperature	•	•	•	•	•	8012-113
	temperature measurement incl. certificate and 27 measuring points at specified temperature	•	•	•	•	•	8012-159
	temperature measurement incl. certificate, 15- 18 measuring points at specified temperature	•	•	•	•	•	8012-157
	temperature measurement incl. certificate, 9 measuring points at specified temperature	•	•	•	•	•	8012-155
Class 3.3 independent		•	•	-	-	-	8012-108
temperature safety device	with visual alarm (DIN 12880)	-	-	•	•	•	8012-108
		•	•	-	-	-	8012-177
Door lock	lockable door handle	-	-	•	•	-	8012-177
		-	-	-	-	•	8012-177
Pt 100 temperature	additional flexible Pt 100, interior, for displaying the tempera-	•	•	-	-	-	8012-107
sensor	ture on the unit display	-	-	•	•	•	8012-107
		•	-	-	-	-	8012-028
Shelf, reinforced	positioned at bottom level, max. load 45 kg, with additional	-	•	-	-	-	8012-028
Sneu, reiniorcea	attachment for operation of shaking device, stirring device or roller bottle system	-	-	•	•	-	8012-063
		_	_	-	-	•	8012-067

ORDERING INFORMATION ACCESSORIES

Designation	Description	KB 53	KB 115	KB 240	KB 400	KB 720	Art. No.
APT-COM™ 4 BASIC-Edition	for simple logging and documentation requirements with up to 5 networked units.						
BASIC-EUILION	version 4, BASIC edition	•	•	•	•	•	9053-0039
APT-COM™ 4 GLP-Edition	for working under GLP-compliant conditions. Measured values are documented in a tamper-proof way in line with the requirements of FDA Regulation 21 CFR 11.						
	version 4, GLP edition	•	•	•	•	•	9053-0042
APT-COM™ 4 PROFESSIONAL-Edition	convenient unit and user management built on the BASIC edition. Suitable for networking up to 100 units.						
PROFESSIONAL-Edition	version 4, PROFESSIONAL edition	•	•	•	•	•	9053-0040
	Basic set consisting of 2 pieces, attachment material, control unit for max. 4 light strips, 100-240 V, 50/60 Hz						
	Basic set 300, length 30 cm	•	•	•	•	•	8012-1107
	Basic set 500, length 50 cm	-	•	•	•	•	8012-1108
	Basic set 900, length 90 cm	-	-	_	•	•	8012-1109
LED light bars	Expansion set consisting of 2 pieces, attachment material: clips. For expanding the basic set of light bars						
	Expansion set 300, length 30 cm	•	•	•	•	•	8012-1716
	Expansion set 500, length 50 cm	-	•	•	•	•	8012-1717
	Expansion set 900, length 90 cm	-	_	-	•	•	8012-1718
pH-neutral detergent	concentrated, for gentle remove of residual contaminants; 1 kg	•	•	•	•	•	8012-2250

Designation	Description	KB 53	KB 115	KB 240	KB 400	KB 720	Art. No.
	IQ/OQ documents – supporting documents for validation performed by customers, consisting of: IQ/OQ checklists incl. calibration guide and comprehensive unit documentation; parameters: temperature, CO ₂ , O ₂ , pressure, depending on unit						
	Digital in PDF format	•	•	•	•	•	7057-0001
Qualification documents	Hard copy inside folder	•	•	•	•	•	7007-0001
aocuments	IQ/OQ/PQ documents – supporting documents for validation performed by customers, according to customer requirements, PQ section added to qualification folder IQ/OQ ; parameters: temperature, CO_2 , O_2 – or pressure, depending on unit						
	Digital in PDF format	•	•	•	•	•	7057-0005
	Hard copy inside folder	•	•	•	•	•	7007-000
Rack		•	-	-	-	-	8012-2047
	stainless steel	-	•	-	-	-	8012-2048
	stainless steel	-	-	•	•	-	8012-205
		-	_	_	_	•	8012-205
Rack accessories	fasteners (1 set of 4) for additional security of racks	•	•	-	-	-	8012-053
		-	-	•	•	•	8012-228
	stainless steel, with fasteners (1 set of 4)	-	•	-	_	-	8012-070
Rack, reinforced		-	-	•	•	-	8012-063
		-	_	-	-	•	8012-0674
Rubber pads	set anti-slip feet	•	•	•	-	-	8012-2030
		•	_	-	-	-	8012-208
		-	•	-	_	-	8012-2161
Shelf, perforated	Stainless steel	-	_	•	-	-	8012-2163
		-	-	-	-	•	8012-2252
Table on castors	stable cart, casters with locking brakes, dimensions: W 1,000 x D 800 x H 780 mm	•	•	-	-	-	9051-001
NLAN kit	The kit contains a client bridge that establishes a wireless connection between BINDER units and APT-COM4, LIMS, or customer-specific software via an Ethernet interface. It pro- vides an alternative solution in situations where units need to be positioned in locations without an on-site Ethernet connec- tion. In secured networks, installation and configuration must be performed by the customer's IT service.	•	•	•	•	•	8012-2262

Series KT | with Peltier technology

The KT series combines outstanding performance with impressive energy efficiency and environmental friendliness. The cooled incubators of the KT series are state-of-the-art in application and protect the samples.





KT 115 model

BENEFITS

- Safe and reproducible incubation conditions even at high environmental conditions
- Hot air disinfection at 100 °C
- Energy efficient, environmentally friendly and secure

MAIN FEATURES

- Temperature range: +4 °C to +100 °C
- APT.line[™] preheating chamber technology
- Adjustable fan speed
- Electric cooling with Peltier module
- Controller with time-segment and real-time programming
- Display via LCD monitor
- Input via pushbutton/rotary knob
- Inner door made of tempered safety glass
- 2 stainless steel racks
- Units up to 115 liters are stackable

AVAILABLE SIZES

Model	Interior volume [L]	Online data sheets
KT 53	53	› go2binder.com/en-KT53
KT 115	102	› go2binder.com/en-KT115
KT 170	163	› go2binder.com/en-KT170

G

OPTIONAL EQUIPMENT

Access port with silicone plug	For introducing external measuring instruments. Large selection of different diameters and positions (left, right, or top)	
Door lock	Lockable door handle prevents unauthorized access.	1
Services	You can access our installation, maintenance, calibration, validation, or warranty services by taking out a Maintenance Service Agreement or by simply getting in touch when you need us. More information is available in the accessories and services chapter.	N STATE
BINDER INDIVIDUAL	Using a BINDER series production product as a basis, we develop individual solutions as a single unit or in small batches. All products are tested, certified, and supplied with a full functional guarantee and warranty. More information is available in the accessories and services chapter.	- 22

► All extras online go2binder.com/en-options

TECHNICAL DATA

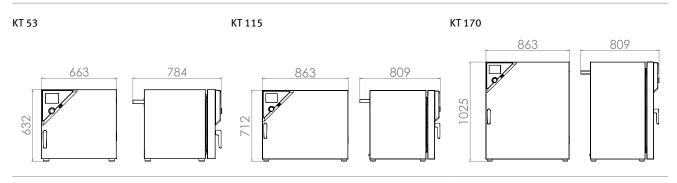
Description	KT 53	KT 115	KT 170
Measures			
Interior volume [L]	53	102	163
Net weight of the unit (empty) [kg]	63	83	102
Permitted load [kg]	40	100	120
Load per rack [kg]	15	30	30
Wall clearance back [mm]	100	100	100
Wall clearance sidewise [mm]	240	240	240
Internal Dimensions			
Innenraum Breite [mm]	400	600	600
Innenraum Höhe [mm]	400	455	765
Innenraum Tiefe [mm]	334	355	355
Housing dimensions not incl. fittings and connections			
Width net [mm]	660	860	860
Height net [mm]	635	715	1025
Depth net [mm]	630	655	655
Performance Data Temperature			
Temperature range [°C]	4100	4100	4100
Temperature variation at 37 °C [± K]	0.3	0.3	0.4
Temperature fluctuation at 37 °C [± K]	0.1	0.1	0.1
Recovery time after 30 seconds door open at 37 °C [min]	2	3	3
Electrical data			
Nominal power (version 120 V) [kW]	0.4	0.7	0.8
Nominal power (version 230 V) [kW]	0.4	0.7	0.8
Fixtures			
Number of shelves (std./max.)	2/5	2/6	2/10

ORDERING INFORMATION [Art. No.]

Further details: Go to www.binder-world.com > Search > Enter Article Number

Voltage	Option model	KT 53	KT 115	KT 170
200240 V 1~ 50/60 Hz	Standard	9020-0311	9020-0313	9020-0289
100120 V 1~ 50/60 Hz	Standard	9020-0312	9020-0314	9020-0310

DIMENSIONS incl. fittings and connections [mm]



Designation Description КΤ КΤ КΤ Art. No. 53 115 170 left • • 10 mm • 8012-1290 • • 30 mm • 8012-1158 • 8012-1165 50 mm • ٠ right 10 mm • • ٠ 8012-1289 Access port with 30 mm • • • 8012-1155 silicone plug ٠ • ٠ 8012-1163 50 mm top • • • 8012-1288 10 mm • • • 8012-1152 30 mm ٠ • • 50 mm 8012-1161 100 mm • • • 8012-1168 • 8012-0982 _ _ for temperature (±2 °C), accessible via 6-pin DIN socket (max. 24 V - 2.5 A), with Alarm output, 8012-1001 _ _ zero-voltage audible signal that can be switched off • _ 8012-1002 _ Calibration certificate, for temperature; for extending the measurement in center of chamber to include • • • 8012-1122 another test temperature expanded for temperature, measurement in center of chamber at specified temperature • • • 8012-1141 temperature measurement incl. certificate and 27 measuring points at specified • • • 8012-1600 temperature Calibration certificate, temperature measurement incl. certificate, 15-18 measuring points at specified temperature • • • 8012-1579 temperature temperature measurement incl. certificate, 9 measuring points at specified tempe-• • • 8012-1558 rature Door lock lockable door handle • • • 8012-1668 8012-0935 • additional flexible Pt 100, interior, for displaying the temperature on the unit Pt 100 temperature • 8012-0993 sensor display • 8012-0994 _ 8012-0818 ٠ positioned at bottom level, max. load 45 kg, with additional attachment for opera-Shelf, reinforced tion of shaking device, stirring device or roller bottle system • ٠ 8012-0817 _

ORDERING INFORMATION OPTIONS

ORDERING INFORMATION ACCESSORIES

Designation	Description	КТ 53	KT 115	КТ 170	Art. No.
	for simple logging and documentation requirements with up to 5 networked units.				
APT-COM™ 4 BASIC-Edition	version 4, BASIC edition	•	•	•	9053-0039
APT-COM™ 4	for working under GLP-compliant conditions. Measured values are documented in a tamper-proof way in line with the requirements of FDA Regulation 21 CFR 11.				
GLP-Edition	version 4, GLP edition	•	•	•	9053-0042
APT-COM™ 4	convenient unit and user management built on the BASIC edition. Suitable for networking up to 100 units.				
PROFESSIONAL-Edition	version 4, PROFESSIONAL edition	•	•	•	9053-0040

Designation	Description	КТ 53	KT 115	КТ 170	Art. No.
	Basic set consisting of 2 pieces, attachment material, control unit for max. 4 light strips, 100-240 V, 50/60 Hz				
	Basic set 300, length 30 cm	•	•	•	8012-1107
	Basic set 500, length 50 cm	-	•	•	8012-1108
LED light bars	Expansion set consisting of 2 pieces, attachment material: clips. For expanding the basic set of light bars				
	Expansion set 300, length 30 cm	•	•	•	8012-1716
	Expansion set 500, length 50 cm	-	•	•	8012-1717
pH-neutral detergent	concentrated, for gentle remove of residual contaminants; 1 kg	•	•	•	8012-2250
	IQ/OQ documents – supporting documents for validation performed by custo- mers, consisting of: IQ/OQ checklists incl. calibration guide and comprehensive unit documentation; parameters: temperature, CO_2 , O_2 , pressure, depending on unit				
	Digital in PDF format	•	•	•	7057-000
Qualification	Hard copy inside folder	•	•	•	7007-000
documents	IQ/OQ/PQ documents – supporting documents for validation performed by custo- mers, according to customer requirements, PQ section added to qualification folder IQ/OQ; parameters: temperature, CO_2 , O_2 – or pressure, depending on unit				
	Digital in PDF format	•	•	•	7057-000
	Hard copy inside folder	•	•	•	7007-000
		•	_	-	8012-204
Rack	stainless steel	-	•	•	8012-2049
Rack accessories	fasteners (1 set of 4) for additional security of racks	•	•	•	8012-228
		•	-	-	8012-082
Rack, reinforced	stainless steel, with fasteners (1 set of 4)	-	•	•	8012-082
Rubber pads	set anti-slip feet	•	•	•	8012-203
Chalf navfarated		•	-	-	8012-208
Shelf, perforated	Stainless steel	-	•	-	8012-216
Table on castors	stable cart, casters with locking brakes, dimensions: W 1,000 x D 800 x H 780 mm	•	•	•	9051-001

Series KB ECO | with environmentally friendly thermoelectric cooling

Thanks to thermoelectric cooling technology with patented heat dissipation, the new KB ECO cooling incubator is one of the most energy-efficient cooling incubator on the market. The thermoelectric cooling technology means the KB ECO series is also very quiet during operation.



KB ECO 720 model

BENEFITS

- Safe: Unique condensate and dry-out protection for all operating conditions
- Reliable: Fail-safe operation due to intelligent thermoelectric tempering
- Smart: Temperatures programmable for intermitted incubation and refrigeration
- Economical: Minimum energy consumption thanks to optimized thermoelectric cooling



MAIN FEATURES

- Temperature range: 0 °C through +70 °C (max. 26 °C below the ambient temperature)
- APT.line[™] preheating chamber technology
- Electric temperature control thanks to thermoelectric cooling module with innovative heat dissipation
- Inner door made of tempered safety glass
- Inner chamber made completely of stainless steel
- 2 stainless steel racks
- Adjustable condensate protection
- Access port with silicone plug Ø 30 mm
- LCD to display temperature along with additional information and alarms
- Internal data logger, measured values can be read out in open format via USB

AVAILABLE SIZES

G

Model	Interior volume [L]	Online data sheets
KB ECO 240	247	> https://go2binder.com/en-KB-ECO240
KB ECO 400	400	> https://go2binder.com/en-KB-ECO400
KB ECO 720	700	> https://go2binder.com/en-KB-ECO720
KB ECO 1020	1020	> https://go2binder.com/en-KB-ECO1020

OPTIONAL EQUIPMENT

LED light bar sets	LED light bars in three different lengths (30, 50, 90 cm) can be easily and variably positi- oned in the BINDER unit, including various attachment options and control unit. Additio- nal light bars can be added as desired.	
Access port with silicone plug	For introducing external measuring instruments. Large selection of different diameters and positions (left, right, or top)	
Door lock	Lockable door handle prevents unauthorized access.	
Services	You can access our installation, maintenance, calibration, validation, or warranty services by taking out a Maintenance Service Agreement or by simply getting in touch when you need us. More information is available in the accessories and services chapter.	
BINDER INDIVIDUAL	Using a BINDER series production product as a basis, we develop individual solutions as a single unit or in small batches. All products are tested, certified, and supplied with a full functional guarantee and warranty. More information is available in the accessories and services chapter.	-
► All extras online go2bing	ler.com/en-options	

TECHNICAL DATA

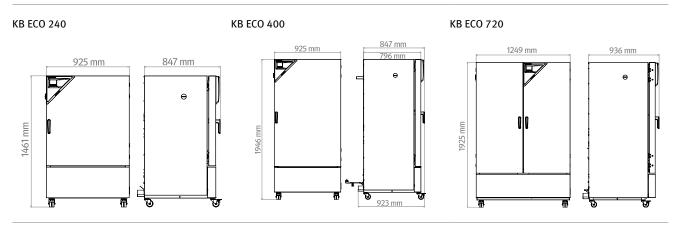
Description	KB ECO 240	KB ECO 400	KB ECO 720	KB ECO 1020
Measures				
Interior volume [L]	247	400	700	1020
Net weight of the unit (empty) [kg]	152	196	272	327
Permitted load [kg]	100	120	150	150
Load per rack [kg]	30	30	45	45
Wall clearance back [mm]	100	100	100	100
Wall clearance sidewise [mm]	100	100	100	100
Internal Dimensions				
Innenraum Breite [mm]	650	650	973	973
Innenraum Höhe [mm]	785	1200	1250	1250
Innenraum Tiefe [mm]	485	390	576	836
Housing dimensions not incl. fittings and connections				
Width net [mm]	925	925	1250	1250
Height net [mm]	1461	1946	1925	1925
Depth net [mm]	796	796	885	1149
Performance Data Temperature				
Temperature range (max. 26 °C under ambient tempera- ture) [°C]	-	_	070	070
Temperature range (max. 28 °C under ambient tempera- ture) [°C]	070	070	-	-
Temperature variation at 37 °C [± K]	0.1	0.1	0.1	0.1
Temperature fluctuation at 37 °C [± K]	0.1	0.1	0.1	0.1
Recovery time after 30 seconds door open at 37 °C [min]	3	6	4	4
Electrical data				
Nominal power (version 120 V) [kW]	0.9	1.2	1.3	1.3
Nominal power (version 230 V) [kW]	0.9	1.2	1.3	1.3
Environment-specific data				
Energy consumption at 37 °C [Wh/h]	65	70	105	105
Fixtures				
Number of shelves (std./max.)	2/9	2/15	2/15	2/15

ORDERING INFORMATION [Art. No.]

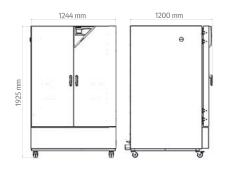
Further details: Go to www.binder-world.com > Search > Enter Article Number

Voltage	Option model	KB ECO 240	KB ECO 400	KB ECO 720	KB ECO 1020
200230 V 1~ 50/60 Hz	Standard	9020-0423	9020-0465	9020-0424	9020-0425
100120 V 1~ 50/60 Hz	Standard	9020-0426	9020-0466	9020-0427	9020-0428

DIMENSIONS incl. fittings and connections [mm]



KB ECO 1020



ORDERING INFORMATION OPTIONS

Designation	Description	KB ECO 240	KB ECO 400	KB ECO 720	KB ECO 1020	Art. No.
	left					
	30 mm	•	•	•	•	8012-2113
	50 mm	•	•	•	•	8012-212
	100 mm	•	•	•	•	8012-2118
	right					
Access port with silicone plug	30 mm	•	•	•	•	8012-2112
	50 mm	•	•	•	•	8012-2119
	100 mm	•	•	•	•	8012-2117
	top					
	30 mm	•	•	•	•	8012-2114
	50 mm	•	•	•	•	8012-211
	100 mm	•	•	•	•	8012-211
Calibration certificate, expanded	for temperature; for extending the measurement in center of chamber to include another test temperature	•	•	•	•	8012-210
	for temperature, measurement in center of chamber at specified tempe- rature	•	•	•	•	8012-210
Calibration certificate, temperature	temperature measurement incl. certificate and 27 measuring points at specified temperature	•	•	•	•	8012-211
	temperature measurement incl. certificate, 15- 18 measuring points at specified temperature	•	•	•	•	8012-210
	temperature measurement incl. certificate, 9 measuring points at speci- fied temperature	•	•	•	•	8012-210

Designation	Description	KB ECO 240	KB ECO 400	KB ECO 720	KB ECO 1020	Art. No.
Door lock		•	•	-	-	8012-2121
Doortock	lockable door handle	-	-	•	•	8012-2122

ORDERING INFORMATION ACCESSORIES

Designation	Description	KB ECO 240	KB ECO 400	KB ECO 720	KB ECO 1020	Art. No.
APT-COM™ 4	for simple logging and documentation requirements with up to 5 networ- ked units.					
BASIC-Edition	version 4, BASIC edition	•	•	•	•	9053-003
APT-COM™ 4 5LP-Edition	for working under GLP-compliant conditions. Measured values are documented in a tamper-proof way in line with the requirements of FDA Regulation 21 CFR 11.					
	version 4, GLP edition	•	•	٠	•	9053-004
APT-COM™ 4	convenient unit and user management built on the BASIC edition. Suitable for networking up to 100 units.					
PROFESSIONAL-Edition	version 4, PROFESSIONAL edition	•	•	•	•	9053-004
	Basic set consisting of 2 pieces, attachment material, control unit for max. 4 light strips, 100-240 V, 50/60 Hz					
	Basic set 300, length 30 cm	•	•	٠	•	8012-110
	Basic set 500, length 50 cm	•	•	•	•	8012-1108
55 V 1 4 1	Basic set 900, length 90 cm	-	-	•	•	8012-1109
LED light bars	Expansion set consisting of 2 pieces, attachment material: clips. For expanding the basic set of light bars					
	Expansion set 300, length 30 cm	•	•	•	•	8012-171
	Expansion set 500, length 50 cm	•	•	•	•	8012-171
	Expansion set 900, length 90 cm	_	-	•	•	8012-171
H-neutral detergent	concentrated, for gentle remove of residual contaminants; 1 kg	•	•	•	•	8012-225
	IQ/OQ documents – supporting documents for validation performed by customers, consisting of: IQ/OQ checklists incl. calibration guide and comprehensive unit documentation; parameters: temperature, CO ₂ , O ₂ , pressure, depending on unit					
	Digital in PDF format	•	•	•	•	7057-000
Qualification	Hard copy inside folder	•	•	•	•	7007-000
documents	IQ/OQ/PQ documents – supporting documents for validation performed by customers, according to customer requirements, PQ section added to qualification folder IQ/OQ; parameters: temperature, CO ₂ , O ₂ – or pres- sure, depending on unit					
	Digital in PDF format	•	•	•	•	7057-000
	Hard copy inside folder	•	•	•	•	7007-000
		•	•	-	-	8012-205
Rack	stainless steel	-	-	•	-	8012-205
		-	-	-	•	8012-205
		•	•	-	-	8012-063
ack, reinforced	stainless steel, with fasteners (1 set of 4)	-	-	•	-	8012-067
		-	-	-	•	8012-096
		•	•	-	-	8012-216
Shelf, perforated	Stainless steel	-	-	•	-	8012-225
		_	-	_	•	8012-225

BINDER products

CO ₂ incubators
Incubators
Cooling incubators
Growth chambers
Ultralow temperature freezers
Drying and heating chambers
Safety drying chambers
Vacuum drying chambers
Constant climate chambers
Dynamic climate chambers
Battery test chambers
Walk-in-chambers
Multi Management Software
Image: Second system Never miss a product novelty - Subscribe and keep up to speed with Subscribe and keep up to speed with Image: Second system Subscription

go2binder.com/en-newsletter-subscription



Best conditions for your success

BINDER GmbH Tuttlingen, Germany

Tel +49 7462 2005 0 info@binder-world.com www.binder-world.com

BINDER Asia Pacific (Hong Kong) Ltd. Kowloon, Hong Kong, P.R. China

Tel +852 39070500 asia@binder-world.com

BINDER Environmental Testing Equipment (Shanghai) Co., Ltd. Shanghai, P.R.China

Tel +86 21 685 808 25 china@binder-world.com **BINDER Inc.** Bohemia, NY, USA

Tel +1 631 224 4340 usa@binder-world.com